

Product Information

Power supply

Parklift 405 | 450

- universal post for customer installed EV point
- post with CEE 16 A 1-phase socket
- post with CEE 16 A 3-phase socket
- post with CEE 32 A 3-phase socket









Universal post

- Colour: RAL 1003 (signal yellow) and RAL 7016 (anthracite grey)
- 1.505 x 114 x 83 mm (H x W x D)
- 18,4 kg (without EV point)
- Cable routing through the universal post
- The perfect complement for customer installed charging stations
- Pleasing user friendly design

Standard scope of supply:

- Universal post including 2 x universal bracket for electric charging stations and 1 x charging cable bracket
- 10 m flexible cable 5 x 6 mm², from the universal post to the customer-provided branch connector
- 10 m communication cable (CAT 6), from the Universal Post to the customer-provided branch connector
- Energy chain

Customer installed charging infrastructure requirements

- EV point with charging cable (max. 22 kW)
- Electric meter (if required)
- Charge management (if required)
- Sub-distribution including:
 - Cable feed to sub-distribution*
 - Communication line and network line
 - Cable channel (cable inlet on the wall)
 - Fuse (power contactor/ground fault circuit breaker)
 - 1 x power contactor per EV point
 - Cable 3 x 1,5 mm² to enable power contactor
- Connection of all supply lines
- * compliant to local power supply regulations: 3 phases + N + PE (3-phase current), 230/400 V, 50 Hz according to DIN VDE 0100 sections 410 and 430 (no permanent load)





Post with CEE 16 A 1-phase socket, max. output 3,7 kW

- Colour: RAL 1003 (signal yellow) and RAL 7016 (anthracite grey)
- 803 x 108 x 83 mm (H x B x T)
- 9,2 kg (with CEE 16 A 1-phase socket, max. 3,7 kW
- Cable inlet through the post with CEE 16 A 1-phase socket
- Pleasing user friendly design

Standard scope of supply:

- Post with CEE 16 A 1-phase socket
- 10 m flexible cable 3 x 2,5 mm², from the post to the customer-provided branch connector
- Energy chain

Customer installed charging infrastructure requirements

- Electric meter (if required)
- Charge management (if required)
- Sub-distribution including:
 - Cable feed to sub-distribution*
 - Cable channel (cable inlet on the wall)
 - Fuse (power contactor/ground fault circuit breaker)
 - 1 x power contactor per CEE 16 A 1-phase socket
 - Cable 3 x 1,5 mm² to enable power contactor
- Connection of all supply lines
- * compliant to local power supply regulations: 230 V, 50 Hz according to DIN VDE 0100 sections 410 and 430 (no permanent load)





Post with CEE 16 A 3-phase socket, max. output 11 kW

- Colour: RAL 1003 (signal yellow) and RAL 7016 (anthracite grey)
- 803 x 108 x 83 mm (H x B x T)
- 9,2 kg (with CEE 16 A 3-phase socket, max. 11 kW)
- Cable inlet through the post with CEE 16 A 3-phase socket
- Pleasing user friendly design

Standard scope of supply:

- Post with CEE 16 A 3-phase socket
- 10 m flexible cable 5 x 2,5 mm², from the post to the customer-provided branch connector
- Energy chain

Customer installed charging infrastructure requirements

- Electric meter (if required)
- Charge management (if required)
- Sub-distribution including:
 - Cable feed to sub-distribution
 - Cable channel (cable inlet on the wall)
 - Fuse (power contactor/ground fault circuit breaker)
 - 1 x power contactor per CEE 16 A 3-phase socket
 - Cable 3 x 1,5 mm² to enable power contactor
- Connection of all supply lines





Post with CEE 32 A 3-phase socket, max. output 22 kW

- Colour: RAL 1003 (signal yellow) and RAL 7016 (anthracite grey)
- 803 x 108 x 83 mm (H x B x T)
- 9,2 kg (with CEE 32 A 3-phase socket, max. 22 kW)
- Cable inlet through the post with CEE 32 A 3-phase socket
- Pleasing user friendly design

Standard scope of supply:

- Post with CEE 32 A 3-phase socket
- 10 m flexible cable 5 x 6 mm², from the post to the customer-provided branch connector
- Energy chain

Customer installed charging infrastructure requirements

- Electric meter (if required)
- Charge management (if required)
- Sub-distribution including:
 - Cable feed to sub-distribution
 - Cable channel (cable inlet on the wall)
 - Fuse (power contactor/ground fault circuit breaker)
 - 1 x power contactor per CEE 32 A 3-phase socket
 - Cable 3 x 1,5 mm² to enable power contactor
- Connection of all supply lines

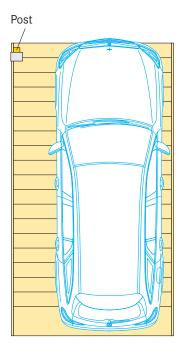


Standard fixing points

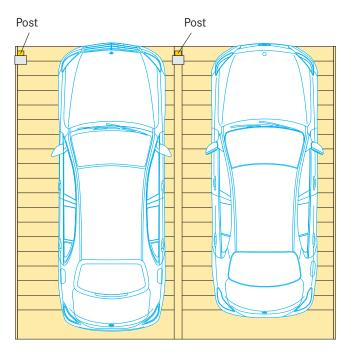
If no other information is available, the post for left-hand drive vehicles is attached to/on the side panel on the left or on the middle panel. For right-hand drive vehicles, the post can also be attached on the right-hand side

For left-hand drive vehicles

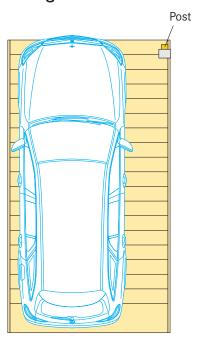
Single unit

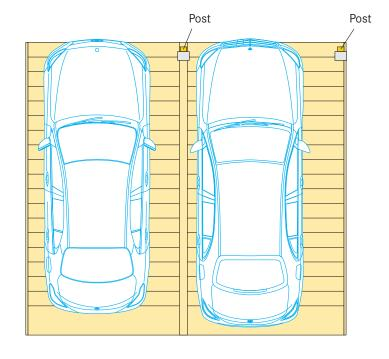


Double unit




For right-hand drive vehicles







Installation diagram for the Universal Post for customer installed EV point on Parklift 450



Customer installed charging infrastructure requirements

Item	Description
0	Feed cable to the main switch cabinet of the building
2	Sub-distribution with main contactor
3	Control cable 3 x 1,5 mm² (max. 1A) to enable power contactor
4	Cable from branch connector to sub-distribution with main contactor
6	Branch connector for EV point upper platform
6	EV point with charging cable for upper platform
7	Branch connector for EV point lower platform
8	EV point with charging cable for lower platform


Scope of delivery by WÖHR (unless otherwise specified)

Item	Description
9	Universal post for upper platform for EV point with energy chain, flexible cable 5 x 6 mm² (length 10 m) and flexible communication cable CAT 6 (length 10 m)
10	Universal post for lower platform for EV point with energy chain, flexible cable 5 x 6 mm² (length 10 m) and flexible communication cable CAT 6 (length 10 m)

We reserve the right to change design details, procedures and standards due to technical progress and environmental requirements.



Installation diagram for the Post with CEE 16 A/CEE 32 A socket on Parklift 450



Customer installed charging infrastructure requirements

Item	Description
0	Feed cable to the main switch cabinet of the building
2	Sub-distribution with main contactor
3	Control cable 3 x 1,5 mm² (max. 1A) to enable power contactor
4	Cable from branch connector to sub-distribution with main contactor
6	Branch connector for upper platform
6	Charging cable for upper platform
7	Branch connector for lower platform
8	Charging cable for lower platform

Scope of delivery by WÖHR (unless otherwise specified)

Item	Description
9	Post for upper platform with: - CEE 16 A 1-phase socket, energy chain and flexible cable 3 x 2,5 mm ² or - CEE 16 A 3-phase socket, energy chain and flexible cable 5 x 2,5 mm ² or - CEE 32 A 3-phase socket, energy chain and flexible cable 5 x 6 mm ²
10	Post for lower platform with: - CEE 16 A 1-phase socket, energy chain and flexible cable 3 x 2,5 mm ² or - CEE 16 A 3-phase socket, energy chain and flexible cable 5 x 2,5 mm ² or - CEE 32 A 3-phase socket, energy chain and flexible cable 5 x 6 mm ²

We reserve the right to change design details, procedures and standards due to technical progress and environmental requirements.